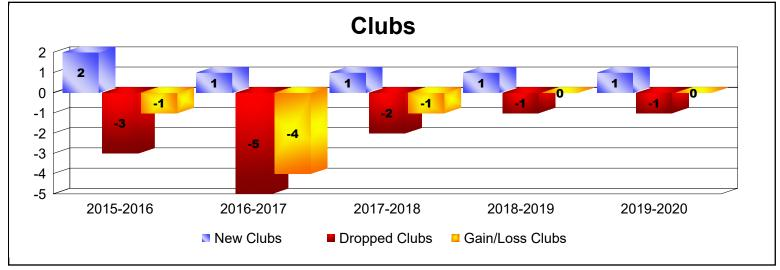
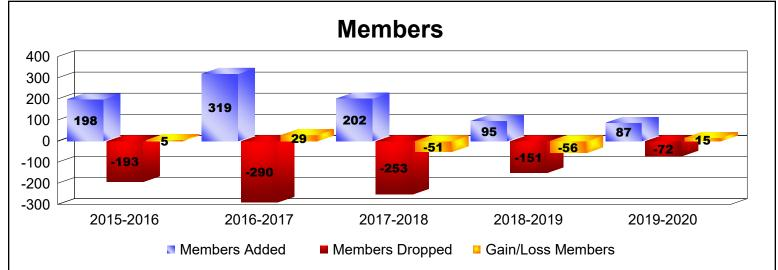
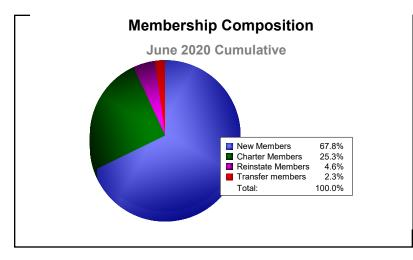
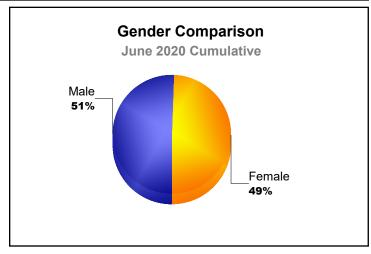
District B 9 As of June 2020 Cumulative

Year	New Clubs	Dropped Clubs	Gain/ Loss Clubs	New Members	Charter Members	Reinstate Members	Transfer Members	Total Member Added	Total Members Dropped	Gain/ Loss Members
2015-2016	2	-3	-1	104	93	1	0	198	-193	5
2016-2017	1	-5	-4	207	52	60	0	319	-290	29
2017-2018	1	-2	-1	120	27	49	6	202	-253	-51
2018-2019	1	-1	0	44	36	15	0	95	-151	-56
2019-2020	1	-1	0	59	22	4	2	87	-72	15
Average	1	-2	-1	107	46	26	2	180	-192	-12









MBR0065 Page 1 of 1 7/7/2020 3:47:33AM